butech

ventilated facade


PORCELANOSA Grupo

The facade is one of the most characteristic elements in any type of building since it is virtually the only part that can be seen from the outside. That is why its design and construction are so important.

Butech offers this catalog to architecture professionals, where from a careful selection of materials, mainly Grupo PORCELANOSA ceramics, various facade systems are proposed that adapt to the most demanding needs of any project.







___ Index

14 VF PORCELAIN PANEL

42TYPES, CHARACTERISTICS AND DETAILS VF PORCELAIN PANEL

50 VF XLIGHT / XTONE

64
TYPES, CHARACTERISTICS AND DETAILS
VF XLIGHT / XTONE

72

VF KRION

90
TYPES, CHARACTERISTICS AND DETAILS
VF KRION

94

MODFACADES

106
CHARACTERISTICS AND DETAILS
MODFACADES

Experience, global presence

World leader in the installation of ceramic and solid surface facades.

With over 500 000 m² of VF installed, as the absolute global leader in the installation of ceramics, Butech is synonymous with quality, efficiency, and guarantee of success, with over 5000 employees and logistics centers around the world.

Leading the way in technical solutions, innovating in systems, and a continued commitment to developing new tools that enable today's architects to carry out the projects of the future.

Centralcon Building Shopping Mall and Residential Building, Shenzen, China · KRION VF System · KRION® 1100 Snow White Architect: Peddle Thorp · Photography: Salva Méndez



Architecture at its finest

Technically, the building's envelope contributes decisively to the architectural ensemble's energy efficiency.


Architecture is in a continuous evolution process. So much so that new trends are constantly emerging, both in project design and in materials and construction solutions, which make architecture look toward new horizons on an ongoing basis. Among the most distinctive aspects of any building, the facade takes on an important role, not just for its aesthetic power and visual impact on any city's skyline. Technically, the building's envelope contributes decisively to the architectural ensemble's energy efficiency.

Technical support

Personalized and permanent technical support to all designers in the development of the best facade solutions for their projects.

Made up of technicians with experience throughout the world in all facade systems, Butech's technical office offers personalized and permanent technical support to all designers in the development of the best facade solutions for their projects.

PORCELANOSA Grupo has an engineering subsidiary for the development of technical solutions and construction of projects in which ceramics or KRION® (PORCELANOSA Grupo's Solid Surface) are the principal elements. The technical office researches new uses of ceramics in Architecture and develops new building systems for ventilated facades.



Quality and sustainability

Butech's ventilated facades provide a significant improvement in the facade's thermal behavior, reducing the incidence of solar radiation on the enclosure by 80%.









WINTECH
BUILDING ENVELOPE TESTING



PORCELANOSA Grupo is at the forefront in terms of production, R&D, and technical innovation in the ceramics industry. Grupo PORCELANOSA offers high technology products, with high-end technical and aesthetic features, with unbeatable quality standards.

The FV STON - KER® ventilated facade system is a reliable system included in the Agence Qualité Construction's C2P green list, and which has obtained positive technical certifications such as the Avis Technique CSTB n° 02/15-1700 issued by the Secretariat of the Commission des Avis Techniques, the Spanish Technical Suitability Document DIT 530 of the Instituto Eduardo Torroja IETcc the BBA Agreement Certificate 10/4775 in the United Kingdom, and the EMI A-758/2006 certificate in Hungary. The installation of this system, present on the market for 16 years, is more frequent every day both in renovations and new buildings. Butech has evaluated the energy efficiency of the STON-KER® ventilated facade through a thermal characterization study carried out by the CIDEMCO Institute.

With potential for using in new construction and renovations, Butech's ventilated facades provide a significant improvement in the facade's thermal behavior, reducing the incidence of solar radiation on the enclosure by 80%, allowing for an easy continuous installation of the thermal insulation, which lets us eliminate thermal bypasses and achieve an energy efficiency improvement in general.

The commitment to the use of recycled materials in our ceramics, combined with the recycling levels in our structures, allow us to collaborate in securing the highest levels of LEED certification.

Zamasport, Manhattan Headquarters, Novara, Italia. System FV KRION K-Fix · KRION® 1100 Lux Architect: Frigerio Design Group · Photography: Mario Frusca



VF Porcelain panel

Ventilated facade system with final porcelain panel covering.

It differs from other systems in the use of a dual fixing system: a chemical one using high-performance polyurethane putty and a mechanical one using stainless steel clips that ensure the union of the porcelain panels and the facade's metallic structure.

PORCELANOSA Grupo's rectified porcelain panel panels are characterized by very low water absorption, lower than 0.1% as per UNE-EN ISO 10545-3, manufactured by dry pressing at about 450 kg/cm², production by single firing at maximum temperature of 1220 °C and back-meshed with fiberglass mesh to prevent fragments from falling in case of breakage. In the case of ventilated facades with concealed clips, they are supplied with side slots for their fixing to the facade structure.

The metallic structure of the ventilated facade includes the following elements:

- Facade to enclosure mechanical anchors depending on the type of substrate.
- Aluminum L-shaped spacers, which determine the chamber between the enclosure and the ceramic covering.
- Lacquered aluminum uprights on which the porcelain panels are installed.
- Stainless steel clips for fixing the ceramic piece to the uprights.
- Self-drilling joint screws between vertical uprights and aluminum spacers.

The metal structure of the ventilated facade is made of AW 6005A aluminum, while the mechanical fixing plates are manufactured in AISI 304 stainless steel.

Certifications and technical testing



Spain DIT 530/11 from the Instituto Eduardo Torroja of Madrid.



United Kingdom BBA Agreement Certificate 10/4775 in the United Kingdom



France
Avis Technique CSTB No.
02/15-1700 issued by the
Secrétariat de la Comission des
Avis Techniques




United Kingdom WINTECH Building Envelope Testing Report No R12764



USA ICC (ICC-ES Evaluation Report ESR-3343)

Residential building The Filaments, Wandsworth, United Kingdom VF Porcelain system with concealed clips · Extreme White Architect: Rolfe Judd · Photography: Alex Keane, Aa Creative
























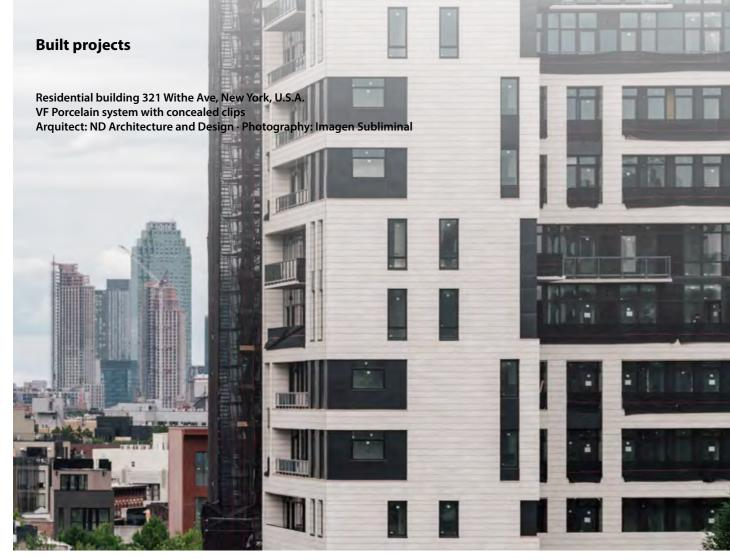


















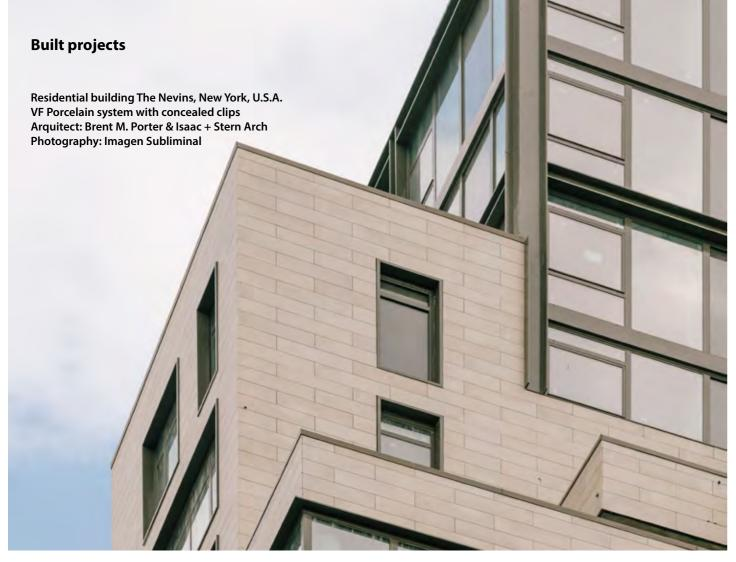




















































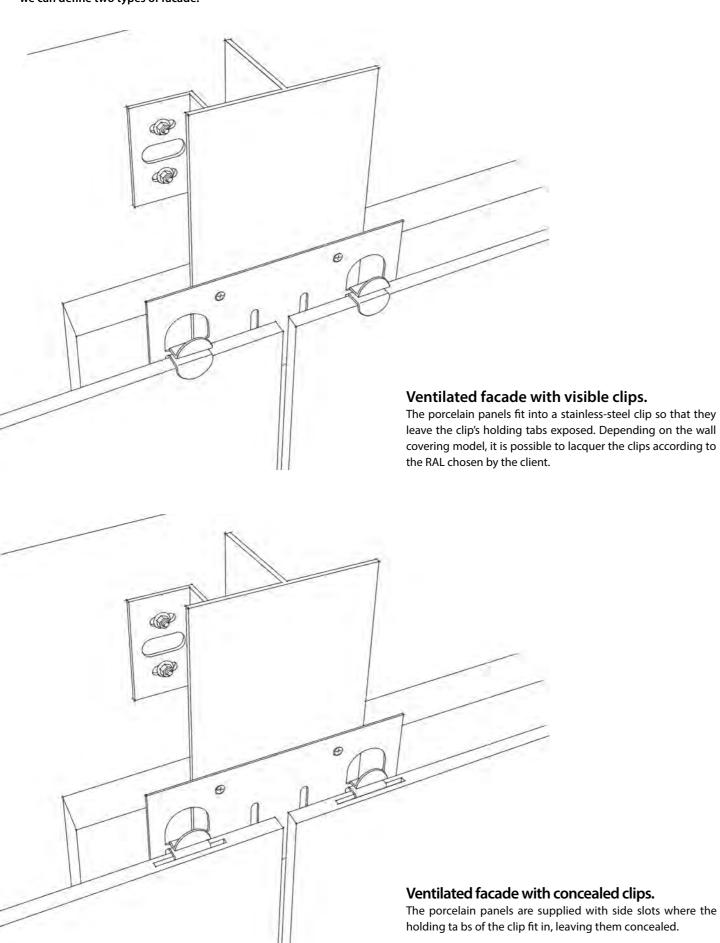


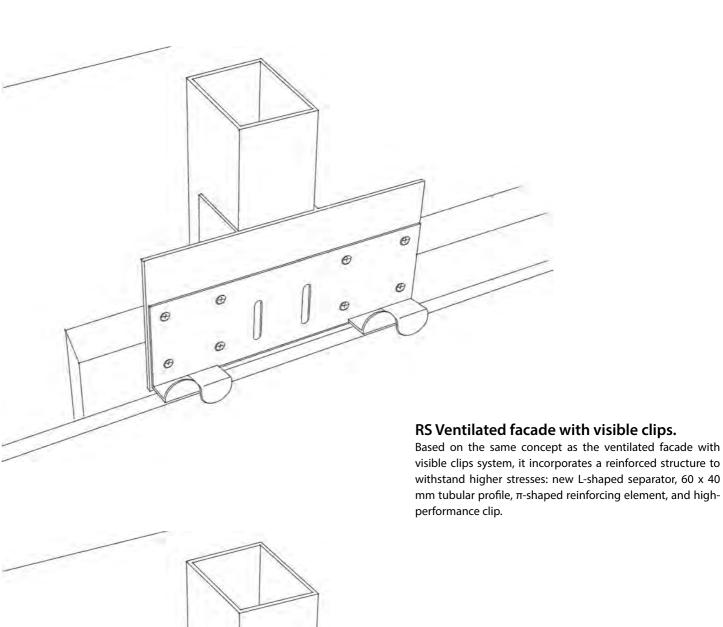


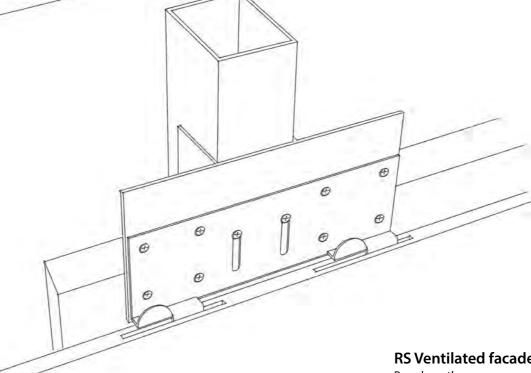


Facade types

Depending on the porcelain panel fixing system to the facade structure, we can define two types of facade:



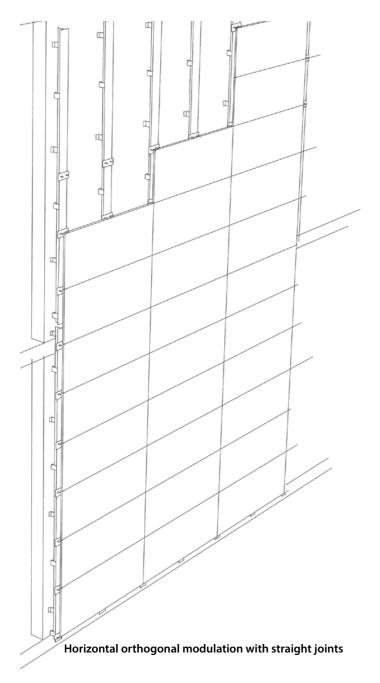


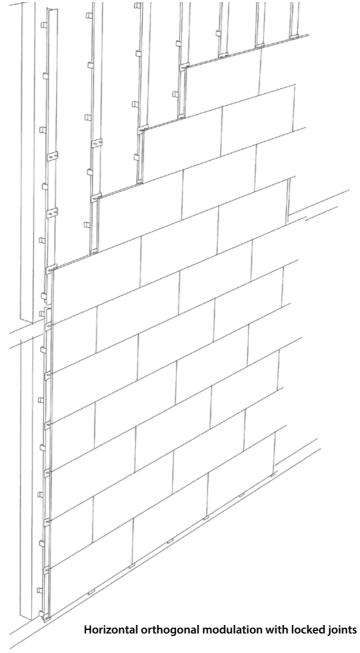


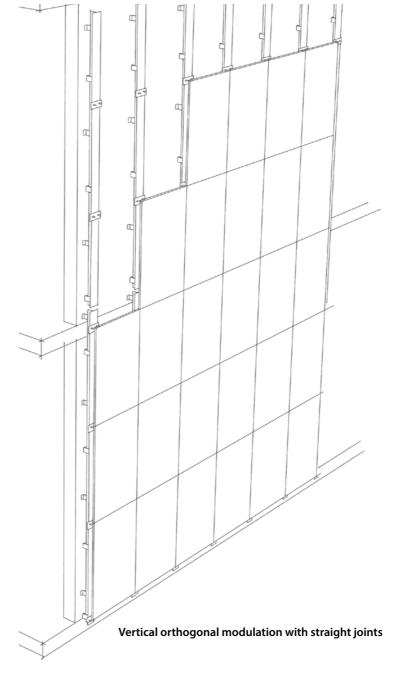
RS Ventilated facade with concealed clips.

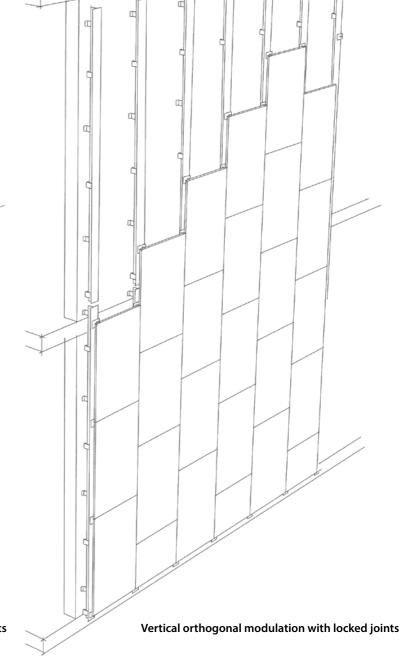
Based on the same concept as the ventilated facade with concealed clips system, it incorporates a reinforced structure to withstand higher stresses: new L-shaped separator, 60×40 mm tubular profile, π -shaped reinforcing element, and highperformance clip.

Characteristics









Facade structure.

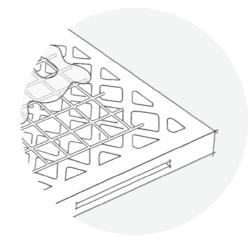
Main characteristics:

- Facade anchoring direct to the building structure.
- Applicable to most structure and enclosure types used in construction.
- Minimum distance between support and facade: 80 mm.
- Structure consisting of only vertical profiles.
- Structure for very light facade: less than 5 kg/m².
- Dual chemical and mechanical fixing system; complete safety.

Modulation of the facade.

Main characteristics:

- Modulation on one plane and leveled with the facade.
- Horizontal or vertical orthogonal modulation.
- Modulation with straight or locked joints.
- Horizontal installation joints between 5 and 8 mm wide.
- Vertical installation joints starting at 1 mm wide.
- Option of installing with "fish scale" pattern.



Porcelain panels.

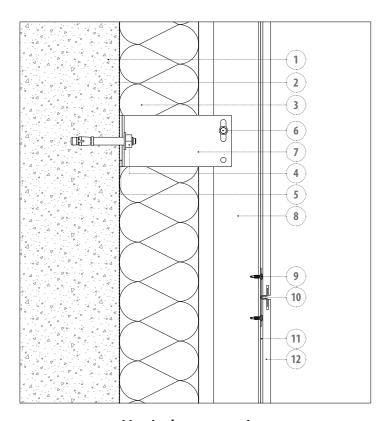
Main characteristics:

- Exclusive design of PORCELANOSA Grupo.
- Wide variety of panel formats: from 297 x 596 mm to 596 x 1800 mm.
- High mechanical resistance: breaking strength greater than 2000 N, as per UNE-EN ISO 10545-5.
- Back -meshed panels to prevent the fall of fragments in case of breakage.
- Weather resistant; the appearance of the panels remains unchanged with the passing of time.
- Easy to clean in the case of paint stains or graffiti.

These drawings are only sketches of tile modulation examples. For technical details of these façade systems, have a look the construction details at the next pages.

Construction details · Concealed clip system

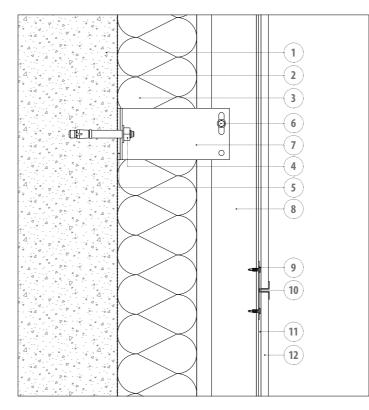
Construction details · **Visible clip system**



Vertical cross-section

Elements of the system:

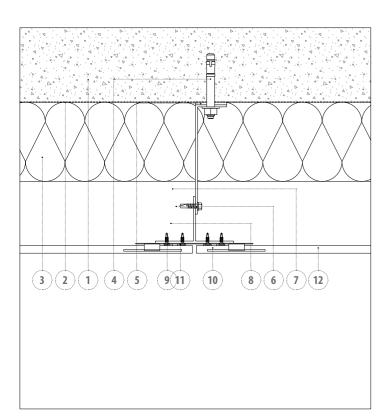
- 1. Concrete support
- 2. Waterproofing sheet 3. Thermal insulation
- 4. Anchor for concrete
- 5. Thermal break
- 6. Stainless steel self-drilling screw
- 7. Secondary L-shaped aluminum spacer
- 8. Aluminum T-shaped upright
- 9. Self-drilling screw
- 10. Concealed clip
 11. Polyurethane putty
- 12. Porcelain panel

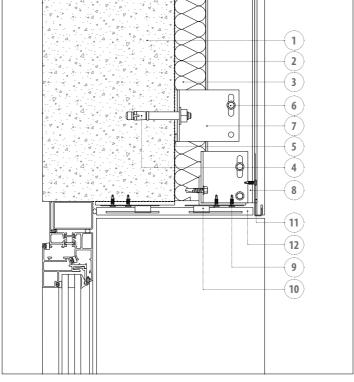


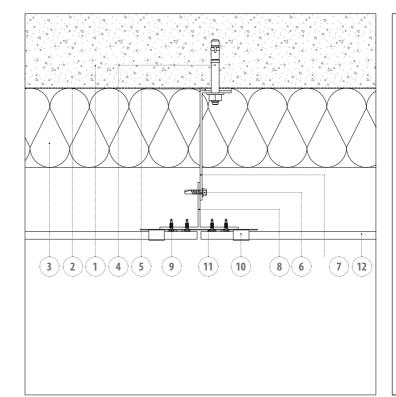
Vertical cross-section

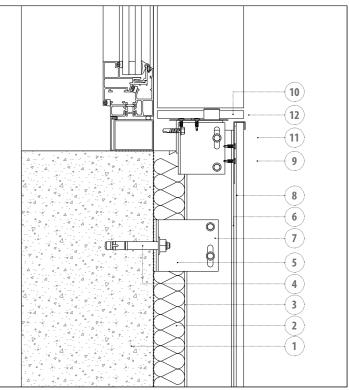
Elements of the system:

- Concrete support
 Waterproofing sheet
 Thermal insulation
- 4. Anchor for concrete
- 5. Thermal break
- 6. Stainless steel self-drilling screw
- 7. Secondary L-shaped aluminum spacer
- 8. Aluminum T-shaped upright
- 9. Self-drilling screw
- 10. Visible clip
- 11. Polyurethane putty
- 12. Porcelain panel









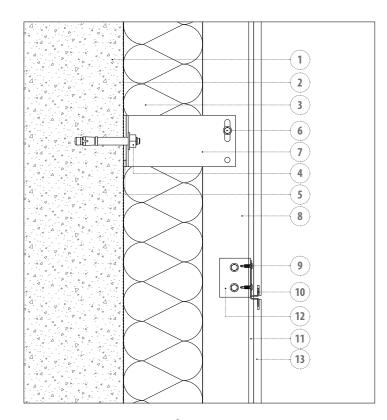
Sill

48

Lintel **Horizontal cross-section Horizontal cross-section**

Construction details · RS system with concealed clip

Construction details · RS system with concealed clip

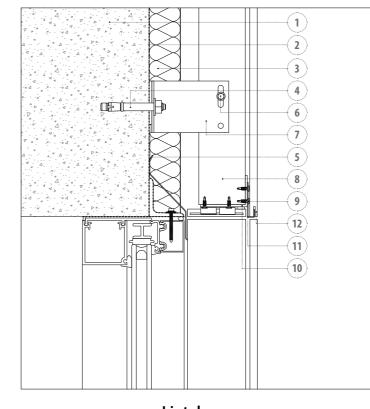


Vertical cross-section

1. Concrete support Waterproofing sheet Thermal insulation 4. Anchor for concrete 5. Thermal break

Elements of the system:

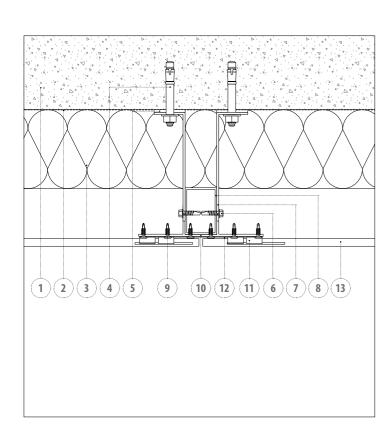
- 6. Stainless steel self-drilling screw
- 7. Secondary L-shaped aluminum spacer8. Vertical aluminum tubular profile
- 9. Self-drilling screw
- 10. π-shape reinforcement piece
- 11. High performance concealed clip
- 12. Polyurethane putty
- 13. Porcelain panel



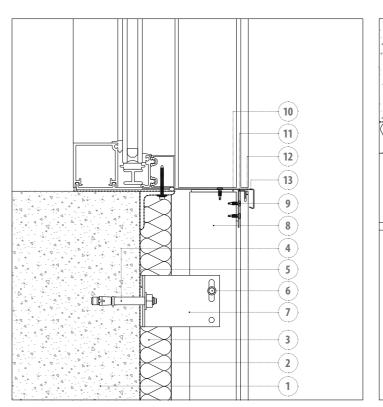
Lintel

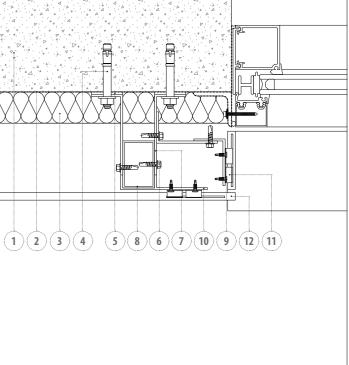
Elements of the system:

- Concrete support
 Waterproofing sheet
 Thermal insulation
- 4. Anchor for concrete
- 5. Thermal break
- 6. Stainless steel self-drilling screw
- 7. Secondary L-shaped aluminum spacer 8. Vertical aluminum tubular profile
- 9. Self-drilling screw
- 10. π-shape reinforcement piece
- 11. High performance concealed clip
- 12. Porcelain panel
- 13. Metal window casings



Horizontal cross-section





Sill **Jamb**

FV-XLIGHT/XTONE

Ventilated facade system using XLIGHT/ XTONE porcelain stoneware.

It differs from other methods due to its double anchorage system: one is chemical, using a high-performance polyurethane filler, and the other is mechanical using stainless steel staples that ensure the bonding of porcelain stoneware to the metallic structure of the facade.

XTONE / XLIGHT porcelain stoneware plates are characterised by their large size, measuring up to 1500 mm x 3000 mm and 6 mm thick; very low water absorption, less than 0.1%, in accordance with UNE-EN ISO 10545-3; and are reinforced at the back with a fibreglass mesh that prevents fragments from falling in the event of breakage. The pieces used in XLIGHT / XTONE ventilated facades with hidden anchorage are supplied fixed to a metal substructure that allows them to be fixed on to the building structure.

Estructura metálica de la fachada ventilada

- Mechanically anchoring the facade to the enclosure, according to the type of support.
- L-shaped aluminium separators determine the cavity between the enclosure and the ceramic coating.
- Vertical aluminium pillars onto which the porcelain stoneware pieces are fitted.
- Stainless steel staples for anchoring the XLIGHT plates to the vertical pillars.
- Self-drilling screws to connect vertical pillars and aluminium separators.

The metallic structure of the ventilated facade is made of AW 6005A aluminium, while the mechanical anchors are AISI 304 stainless stool

- Anchoring the facade directly to the building structure.
- Minimum distance of 80 mm between support and facade
- Very light facade structure: less than 5 kg/m².
- Dual chemical and mechanical anchorage system; full security.
- Plane modulation and level with the facade. Horizontal or vertical angle. With straight or locked joints.
- Horizontal placement joints of between 5 mm and 8 mm in width. Vertical placement joints from 1 mm in width
- Wide variety of plate formats: from 1200 mm x 2500 mm to 1500 mm x 3000 mm.
- Mesh on the back of the pieces to prevent fragments from falling in the event of breakage.
- Resistance to climate agents; the elements' physical appearance remains unchanged with the passage of time.
- Easy to clean in the event of paint marks or graffiti.

Certifications and technical testing


Spain

Resistance to wind pressure and suction 13/7157-2977.


Impact resistance 13/6955-923.

Wind load, impact, and water permeability testing by the Vinci Technology Centre laboratory.

Residential building Hudson 36, New York, U.S.A.
VF XLIGHT system with concealed clips
Architect: Ismael Leyva Architects · Photography: Imagen Subliminal










Built projects











Built projects





























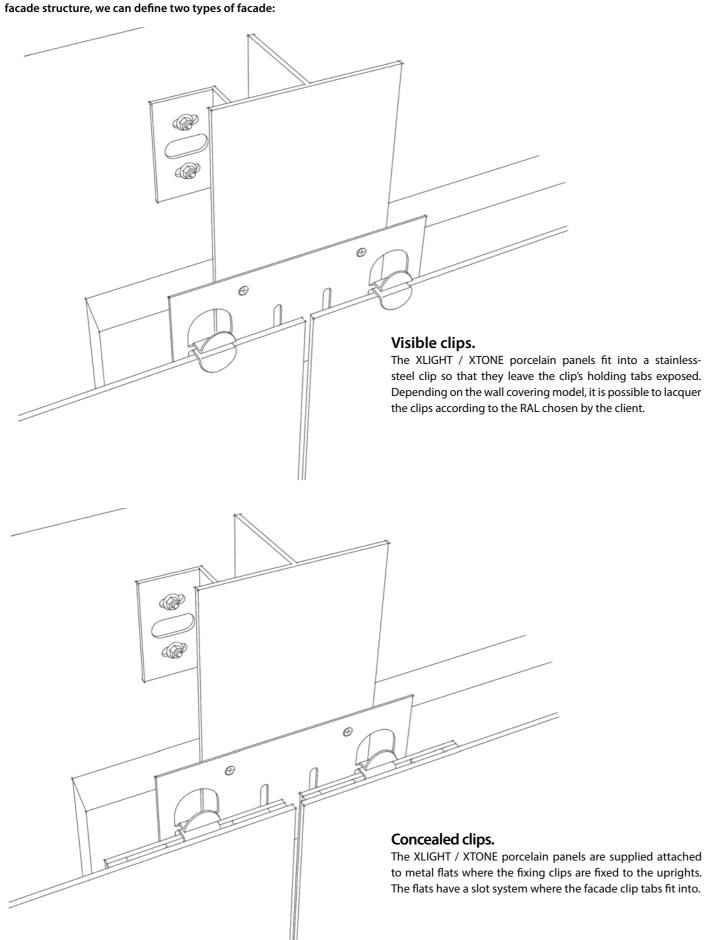


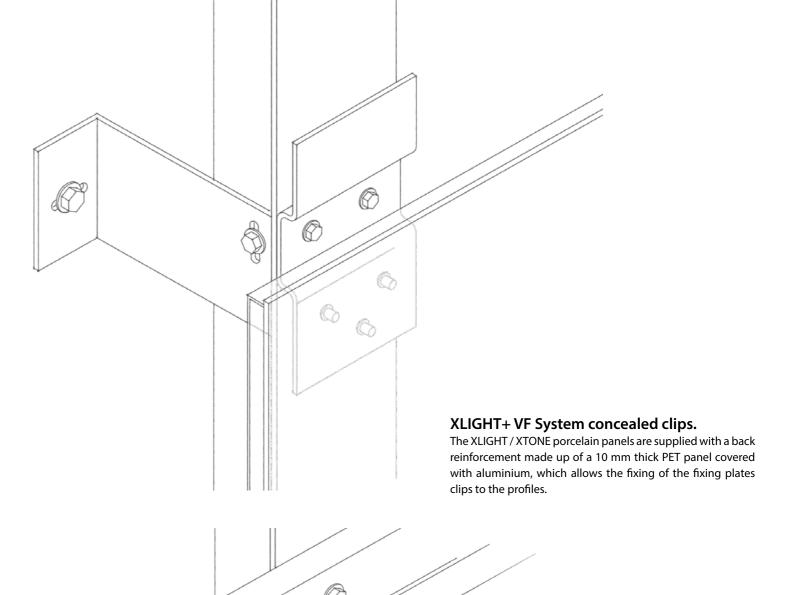


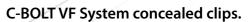


Facade types

Depending on the XLIGHT / XTONE porcelain panel fixing system to the facade structure, we can define two types of facade:

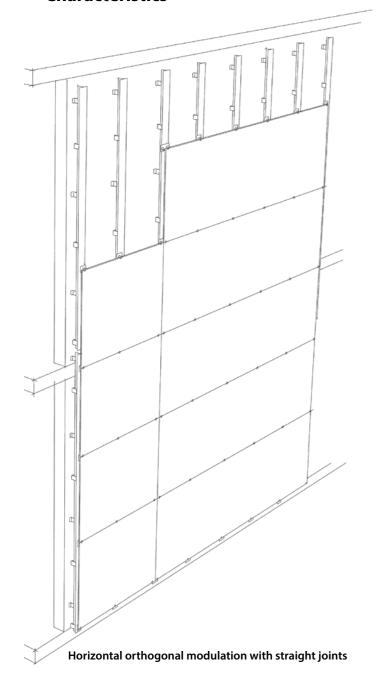


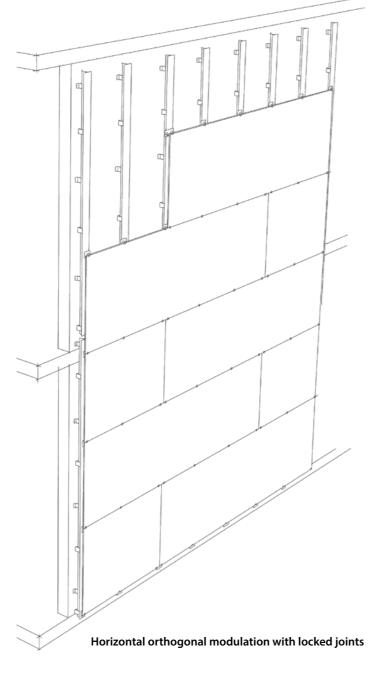


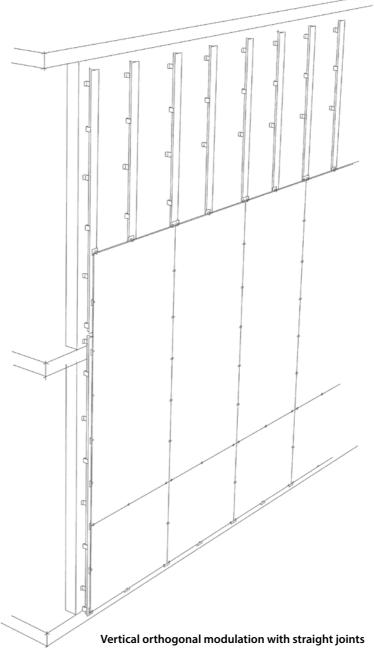


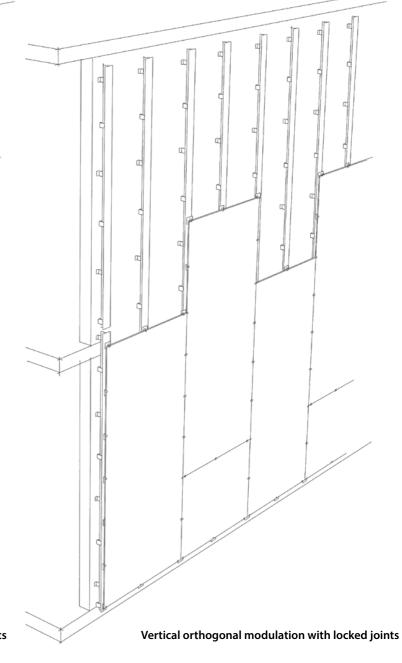
The XTONE porcelain panels are supplied with anchors inserted on the back of the pieces through expandable screws that fit into a profiles system attached to the facade structure, remaining completely hidden from view. This system is valid only for XTONE 12 mm thick panels.

Characteristics









Facade structure.

Main characteristics:


- Facade anchoring direct to the building structure.
- Applicable to most structure and enclosure types used in construction.
- Minimum distance between support and facade: 80 mm.
- Structure consisting of only vertical profiles.
- Structure for very light facade: less than 5 kg/m².
- · Quick assembly.

Modulation of the facade.

Main characteristics:

- · Reduced presence of installation joints.
- Modulation on one plane and leveled with the facade.
- Horizontal or vertical orthogonal modulation.
- · Modulation with straight or locked joints.
- Horizontal installation joints between 5 and 8 mm wide.





XLIGHT and XTONE panels.

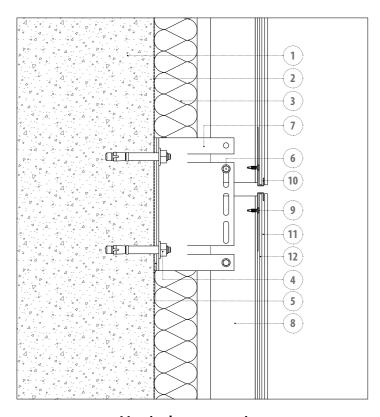
Main characteristics:

- Exclusive design of PORCELANOSA Grupo.
- Large format: XLIGHT and 1500 mm x 3000 mm XTONE.
- Minimum thickness for XLIGHT panels: 3.5 mm.
- In the case of XLIGHT, extremely light panels: 9 12 kg/m².
- Back -meshed panels to prevent the fall of fragments in case of breakage.
- Weather resistant; the appearance of the panels remains unchanged with the passing of time. Resistant to paint stains or graffiti.
- In the case of XLIGHT facade with exposed clip, excellent price/m²

These drawings are only sketches of tile modulation examples. For technical details of these façade systems, have a look the construction details at the next pages.

Construction details · Concealed clip system

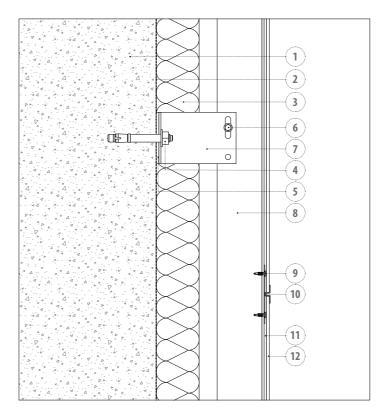
Construction details · **Visible clip system**



Vertical cross-section

Elements of the system:

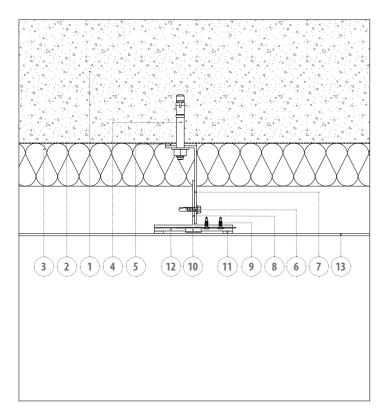
- 1. Concrete support
- 2. Waterproofing sheet 3. Thermal insulation
- 4. Anchor for concrete
- 5. Thermal break
- 6. Stainless steel self-drilling screw
- 7. L-shaped aluminum spacer
- 8. Aluminum T-shaped upright
- 9. Self-drilling screw
- 10. Concealed clip 11. Polymer adhesive
- 12. Aluminum plate (flat)
- 13. XLIGHT

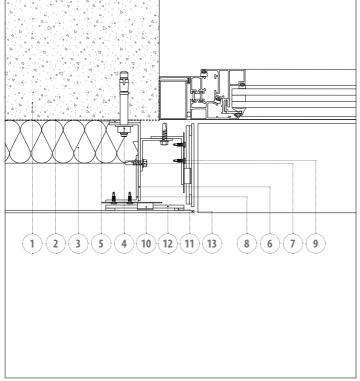


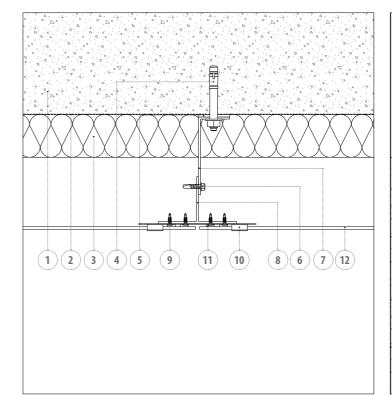
Vertical cross-section

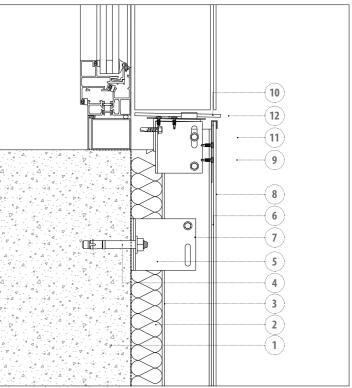
Elements of the system:

- Concrete support
 Waterproofing sheet
 Thermal insulation
- 4. Anchor for concrete
- 5. Thermal break
- 6. Stainless steel self-drilling screw
- 7. L-shaped aluminum spacer
- 8. Aluminum T-shaped upright
- 9. Self-drilling screw
- 10. Visible clip
- 11. Polymer adhesive
- 12. XLIGHT



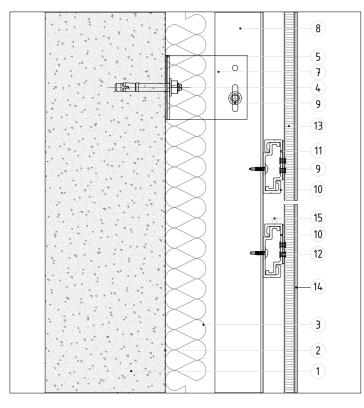






Lintel **Horizontal cross-section** Sill **Horizontal cross-section**

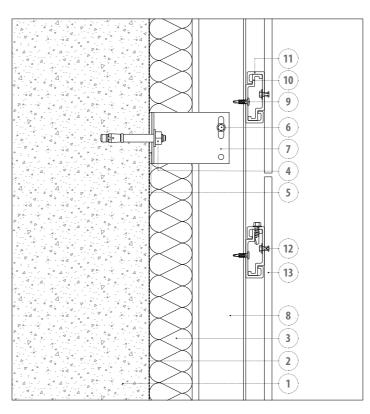
Construction details · C-BOLT concealed clip



Vertical cross-section

Elements of the system:


- 1. Concrete support
- 2. Waterproofing sheet
- 3. Thermal insulation
- 4. Anchor for concrete
- 5. Thermal break
- 6. Stainless steel self-drilling screw
- 7. L-bracket
- 8. Vertical T-profile
- 9. Stainless steel self-drilling screw
- 10. C-BOLT Horizontal Profile
- 11. C-BOLT Clip
- 12. Stainless steel rivet
- 13. PET + aluminum panel
- 14.XLIGHT
- 15. Stainless steel leveling screw
- 16. Blocking plate
- 17. Stainless steel self-drilling screw
- 18. Metal window return

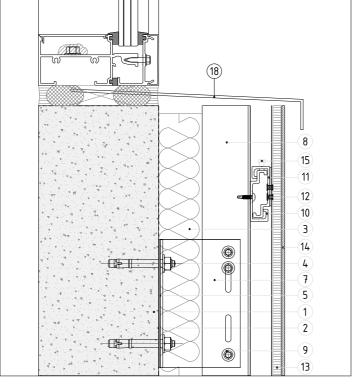


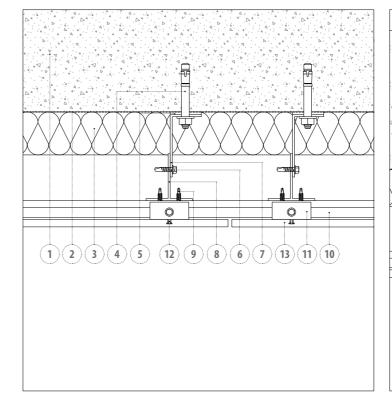
Vertical cross-section

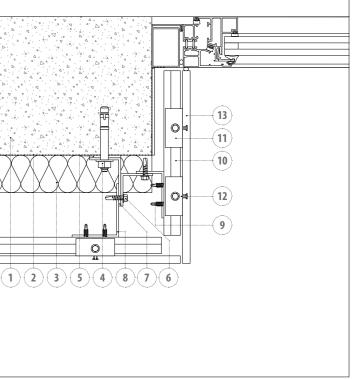
Elements of the system:

- Concrete support
 Waterproofing sheet
 Thermal insulation
- 4. Anchor for concrete
- 5. Thermal break 6. Stainless steel self-drilling screw
- 7. Secondary L-shaped aluminum spacer
- 8. Vertical aluminum tubular profile
- 9. Self-drilling screw
- 10. C-BOLT main fixing clip
 11. C-BOLT secondary fixing clip
- 12. C-BOLT screw
- 13. XTONE









Sill **Horizontal cross-section Horizontal cross-section Jamb**

71 72

VF KRION

Ventilated facade system with a final covering consisting of KRION® Solid Surface panels. It is characterized by a dual chemical and mechanical fixing system between the solid surface panel and the aluminum structure.

This cladding of type of facade consists of KRION® panels attached with BUTECH profiles.

This high-performance solid surface, composed by two-thirds of ATH, alumina trihydrate, and a low percentage of acrylic resins, has an excellent performance against fire and UV radiation, which allows its application for uses such as facades.

KRION®'s technical characteristics, such as its compact, uniform, and bright nature, the possibility of transforming it by cutting, pasting, machining, injection, or thermo-curving, along with the possibility of surface polishing, allows for the creation of all kinds of shapes as well as panels up to 6080 x 3680 mm. It is a perfect material for all types of Contemporary Architectural projects.

KRION® panels are delivered machined for mechanical fixing to the facade structure. Depending on the project they can be can be engraved, back-lit, and combined with signs and lighting.

The metallic structure of the ventilated facade includes the following elements:

- Facade to enclosure mechanical anchors depending on the type of substrate.
- Aluminum L-shaped spacers, which determine the chamber between the enclosure and the ceramic covering.
- Aluminum uprights on which the KRION® panels are
- Stainless steel self-drilling joint screws between vertical uprights and aluminum spacers.
- Stainless steel metal clips for fixing KRION® panel to the

The metal structure of the ventilated facade is made of AW 6005A aluminum, while the mechanical clips are manufactured in AISI 304 stainless steel.

Certifications



ETA-17/0387

France




AT-2.2/14-1624_V1



United Kingdom 2018/73 2018/74

Office building Diagonal 525, Barcelona, Spain KIRON K-FIX VF system Arquitect: Sanzpont Arquitectura · Photography: David Cardelús
























Built projects Office building Zamasport Headquarter, Novara, Italy Système FV KRION K-FIX Arquitect: Frigelio Desing · Photography: Mario Frusca












































Built projects



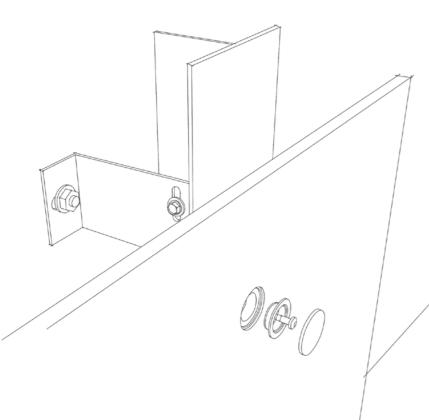






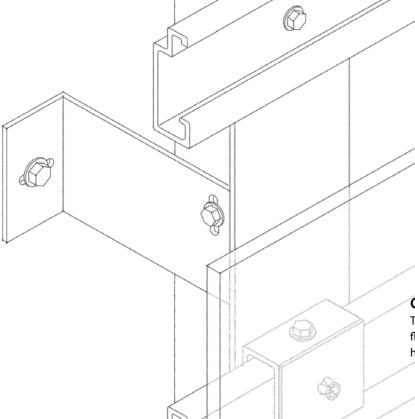
Facade types

Depending on the XLIGHT porcelain panel fixing system to the facade structure, we can define two types of facade:



Visible clips.

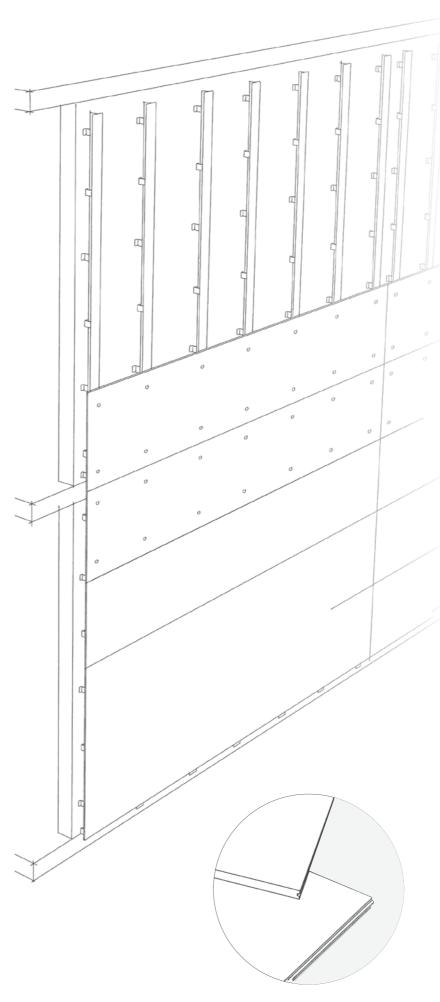
The XLIGHT porcelain panels fit into a stainless-steel clip so that they leave the clip's holding tabs exposed. Depending on the wall covering model, it is possible to lacquer the clips according to the RAL chosen by the client.



Concealed clips.

The XLIGHT porcelain panels are supplied attached to metal flats where the fixing clips are fixed to the uprights. The flats have a slot system where the facade clip tabs fit into.

Characteristics



Facade structure.

Main characteristics:

- Facade anchoring direct to the building structure.
- Applicable to most structure and enclosure types used in construction.
- · Structure consisting of only vertical profiles.
- Structure for very light facade: less than 5 kg/m²
- It allows for 3D facade designs and cantilevered pieces.
- Dual chemical and mechanical fixing system; complete safety.

Modulation of the facade.

Main characteristics:

- Large joint-free areas, depending on the location and the design of the project, up to 6000 x 3670 mm.
- Total freedom in the facade design, including curved shapes.
- Modulation at as many levels as needed. Potential for 3D or cantilevered facades.
- Possibility of engraving, cutting, or perforating panels according to design.
- Excellent material to combine with signage and lighting systems.
- Different types of open joint between panels, reducing the visual impact of the joints.

KRION® panels

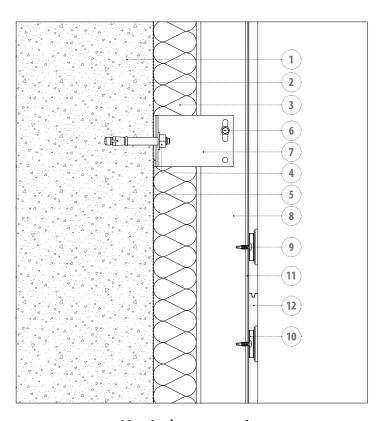
Main characteristics:

- Acrylic stone, uniform throughout its thickness, compact, pore-free, and with high mechanical resistance.
- · Intense brightness and purity of color.
- Unlike other materials such as ceramics, this material is transformable and machinable following the design and project.
- Weather resistant; the appearance of the panels remains unchanged with the passing of time.
- Fire-resistant.
- · Antibacterial.

 $These \ drawings \ are \ only \ sketches \ of \ tile \ modulation \ examples. For \ technical \ details \ of \ these \ façade \ systems, have \ a \ look \ the \ construction \ details \ at \ the \ next \ pages.$

91

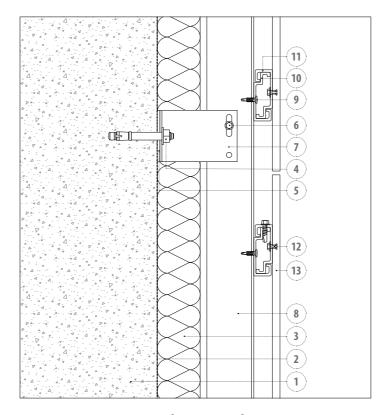
Construction details · K-BOLT Concealed clips



Vertical cross-section

Elements of the system:

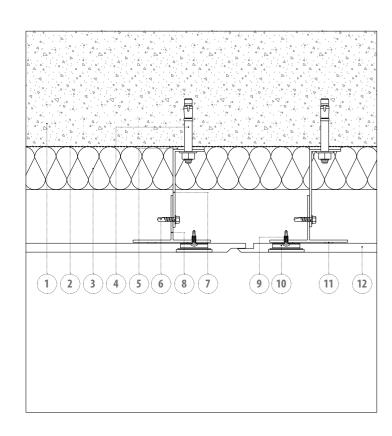
- 1. Concrete support
- 2. Waterproofing sheet3. Thermal insulation
- 4. Anchor for concrete
- 5. Thermal break
- 6. Stainless steel self-drilling screw
- 7. Secondary L-shaped aluminum spacer
- 8. Aluminum T-shaped upright
- 9. Self-drilling screw
- 10. Aluminium fixing clip
- 11. Polyurethane putty
- 12. KRIÓN®

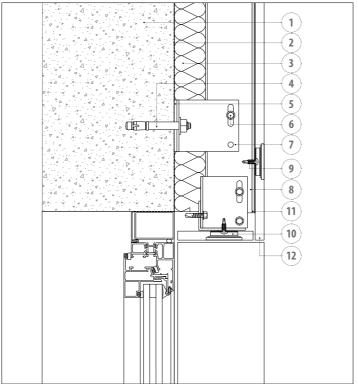


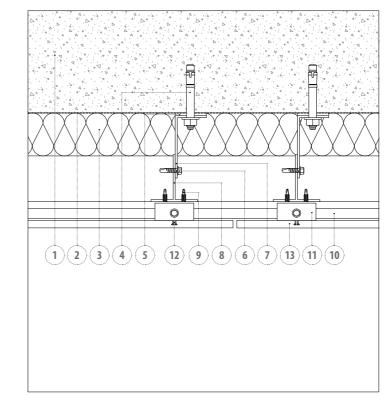
VeStictiborover-tieatieon

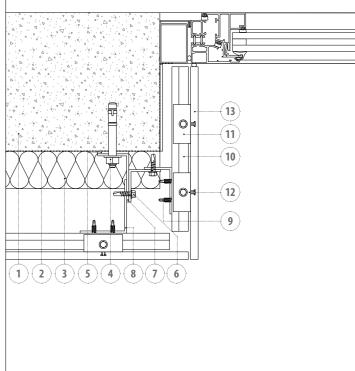
Elements of the system:

- Concrete support
 Waterproofing sheet
 Thermal insulation
- 4. Anchor for concrete
- 5. Thermal break
- 6. Stainless steel self-drilling screw
- 7. Secondary L-shaped aluminum spacer
- 8. Vertical aluminum tubular profile
- 9. Self-drilling screw
- 10. C-BOLT main fixing clip
 11. C-BOLT secondary fixing clip
- 12. C-BOLT screw
- 13. KRION®









Lintel **Horizontal cross-section Horizontal cross-section**

Jamb

MODFACADES

Innovative lightweight facade construction system, which due to the quickness of its installation and its contribution to the building's energy efficiency, make it a system that adds value to the finished product, for a price lower than traditional construction.

The system is made up of two outer FERMACELL PANEL panels and an inner core consisting of three 4 cm thick insulation layers, thus achieving the highest energy efficiency performance for your building. This facade system lets us build the enclosure and the facade wall covering at the same time, which reduces construction times.

The facade panels are supplied from the factory with built-in XLIGHT or XTONE wall covering, as well as the openings for windows and other facade elements. The modular system panels are supplied ready-to-install, only needing to finish the inner enclosure depending on the needs of the project.

It is supported by a tubular steel structure that anchors the panel to the building structure.

Advantages of the system

Quick installation.

The modular system reduces enclosure construction times so that we can obtain a performance of up to 3 m²/hour per worker.

· Auxiliary means are not needed.

Using crane or scaffolding is not required as it is assembled from the inside of the building.

Reduction in waste production.

As the enclosure panels are supplied ready-to-install there is no need for any machining on-site that would generate waste.

Energy efficiency.

Butech's modular system is made up mostly of insulating material, thus achieving the highest energy efficiency performance.

100% Recyclable.

The system components are entirely recyclable, ideal for sustainable construction.


Certifications and technical testing

Spain


13/7215 Applus testing to determine air permeability, water tightness, and resistance to wind load, by Applus. 13/7213-3138 Part 2 Applus testing to determine **Fire resistance.**

13/7215-3156 Applus testing to determine the level of **acoustic insulation for airborne noise.**

Hotel & Spa Castillo Peñíscola, Peñíscola, Spain MODFACADES system Arquitect: GRY Asociados































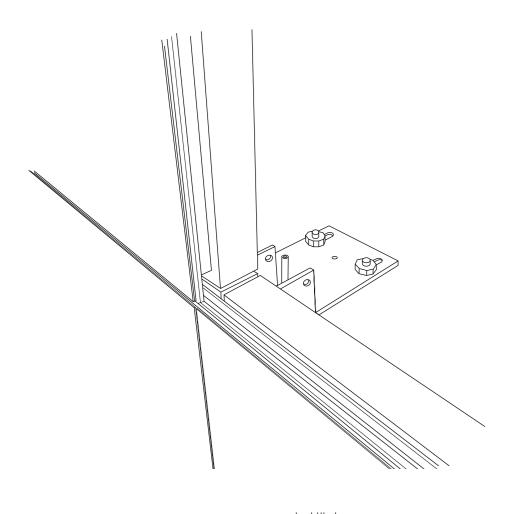






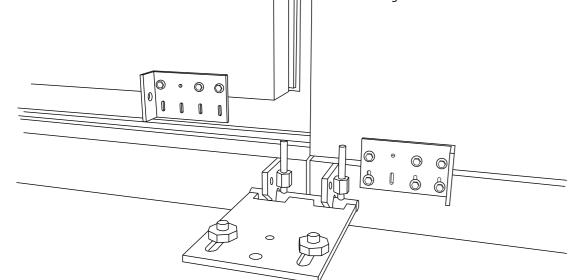






Anchors

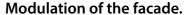
Anchoring system to the slabs with plates allowing to level the panel in the 3 axes (x,y,z). And steel plates joining panels allowing for certain movement.



Façade structure.

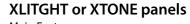
Main characteristics:

- Façade anchored directly to the main structure of the building.
- Adapted to most of the structural systems used in building construction.
- Façade panels delivered from the factory completely finished, saving time and costs of work on site.
- Fast installation allowing to save time and costs during building process compared to traditional systems.
- Installation from the interior of the building without scaffolding reducing costs.
- Excellent thermic and acoustic performance.



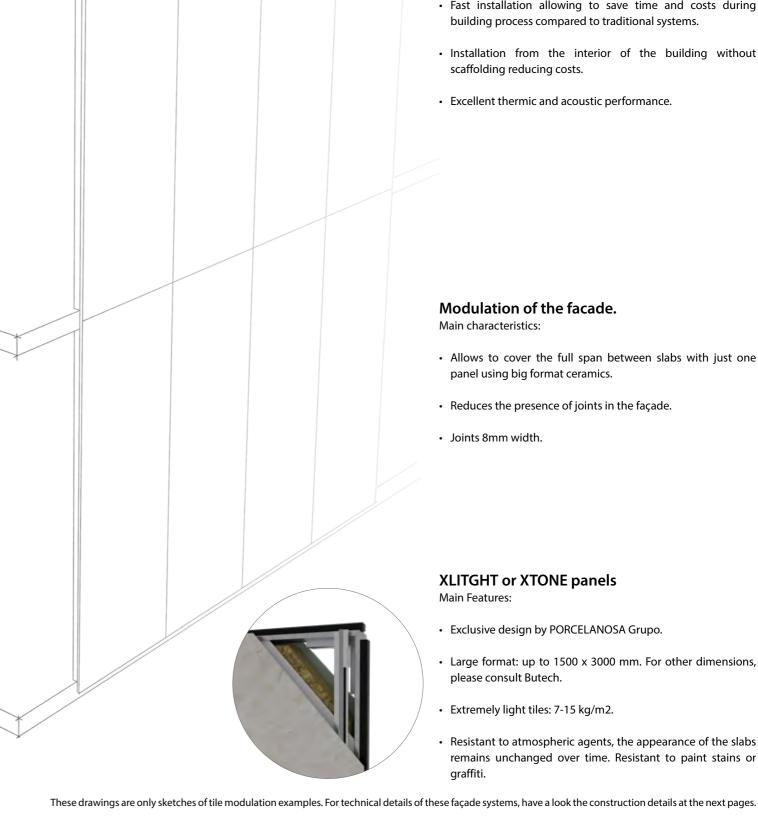
Main characteristics:

- · Allows to cover the full span between slabs with just one panel using big format ceramics.
- Reduces the presence of joints in the façade.
- · Joints 8mm width.



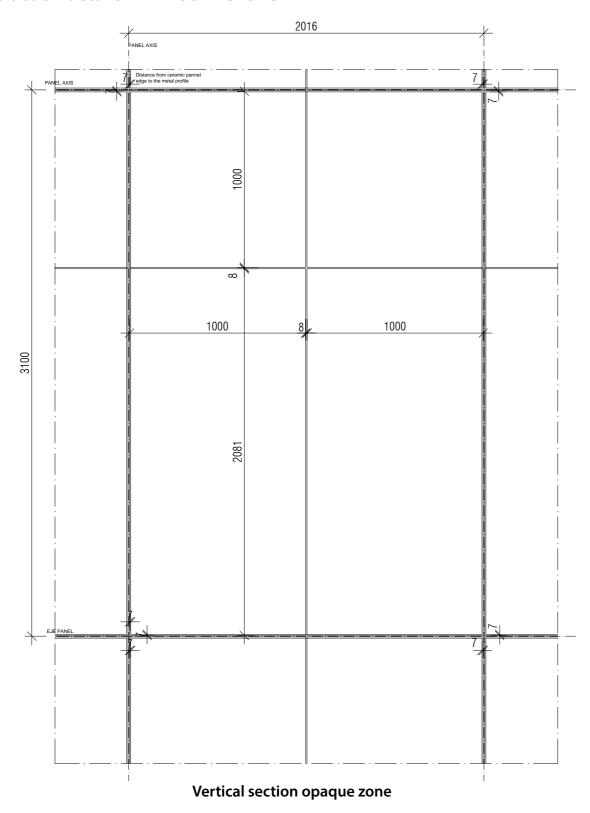
Main Features:

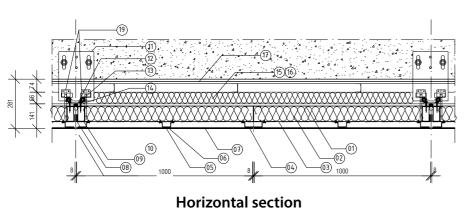
- Exclusive design by PORCELANOSA Grupo.
- Large format: up to 1500 x 3000 mm. For other dimensions, please consult Butech.
- Extremely light tiles: 7-15 kg/m2.
- Resistant to atmospheric agents, the appearance of the slabs remains unchanged over time. Resistant to paint stains or graffiti.



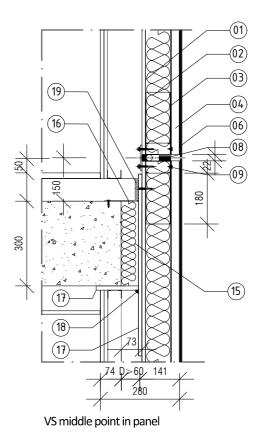
Construction details · FV MODFACADES

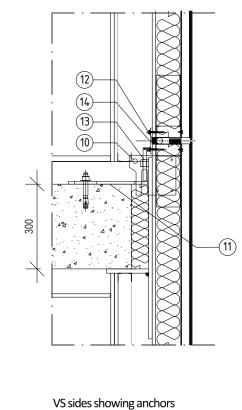
Construction details · FV MODFACADES





Vertical section





System elements:

- 1. Waterproofed plasterboard
- 2. Mineral wool 90 mm

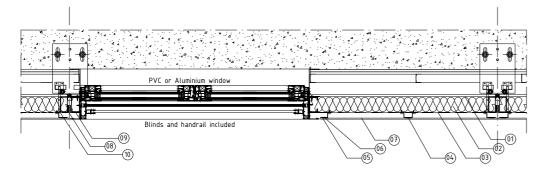
- 3. Waterproofed membrane
 4. Aluminium omega profile 140.30
 5. Aluminium omega profile 90.30
 6. Double side tape & polymeric adhesive MS
 7. Ceramic tile (6mm)
 8. Neopropolicipt
- 8. Neoprene joint

- 9. Hot-dipped galvanized steel frame (1,2 mm)
 10.Hot-dipped galvanized hanging plate
 11.Hot dipped galvanized plate anchored to the slab
 12.Interior sealing: expansive joint filler and silicone sealant
- 13.Levelling screw
 14.Hot-dipped galvanized plate joining panels
 15.Rockwool (Fire barrier)
- 16.Hot-dipped galvanized steel L profile (Fire barrier)
- 17.Fireproofed plasterboard
- 18. Fireproofed sealant
- 19.Pavement joint (By others)

Construction details · FV MODFACADES


\rightarrow SV1 SH1 SH1 \hookrightarrow SV1

Vertical section trough window

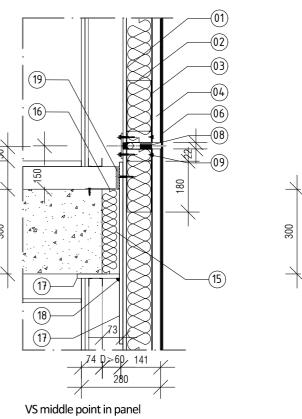


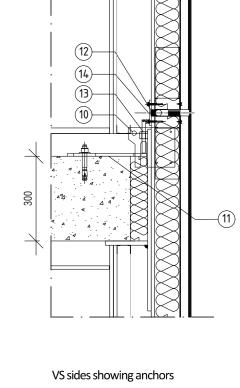
Horizontal section

Construction details · FV MODFACADES



Vertical section





System elements:

- 1. Waterproofed plasterboard
- 2. Mineral wool 90 mm

- 3. Waterproofed membrane
 4. Aluminium omega profile 140.30
 5. Aluminium omega profile 90.30
 6. Double side tape & polymeric adhesive MS
 7. Ceramic tile (6mm)
 8. Neopropolicies
- 8. Neoprene joint

- 9. Hot-dipped galvanized steel frame (1,2 mm)
 10.Hot-dipped galvanized hanging plate
 11.Hot dipped galvanized plate anchored to the slab
 12.Interior sealing: expansive joint filler and silicone sealant
- 13.Levelling screw
 14.Hot-dipped galvanized plate joining panels
- 15.Rockwool (Fire barrier)
- 16.Hot-dipped galvanized steel L profile (Fire barrier)
- 17. Fireproofed plasterboard
- 18. Fireproofed sealant
- 19.Pavement joint (By others)

©2023 butech building technology s.a.u.

The contents of this catalogue are protected by virtue of the Spanish Intellectual Property Act, Royal Legislative Decree 1/1996. The partial or total reproduction of this catalogue, without the express authorisation of butech is punishable under the Spanish Criminal Code.

butech reserves the right to amend and/or eliminate certain models featured shown in this catalogue without prior warning. The colours of the tiles may differ slightly from the originals.

butech

Carretera Vila-real - Puebla de Arenoso (CV-20), km 2,5 P.O. Box 297 \cdot 12540 Vila-real, Castellón, Spain. Telephone (+34) 964 53 62 00 \cdot Fax: (+34) 964 53 00 34 E-mail: butech@butech.es \cdot www.butech.es